

JFP-185BB SEARCHLIGHT SONAR **Quick Reference**

Power ON/OFF

Power ON



■ The start-up screen is displayed.

Push

- When the menu of [Hull unit operation at the start] is set in [No], push the key, the Transducer unit will go down after initial screen is displayed.
- When the menu of [Hull unit operation at the start] is set in [Yes], the Transducer unit automatically will go down after initial screen is displayed.

Power OFF

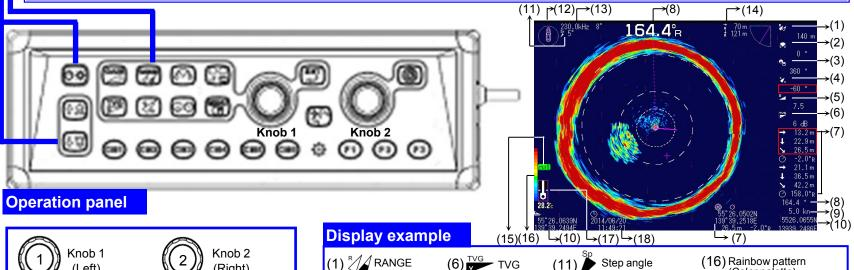


★ Keep pressed until [Preparing for the end] will be displayed.

Long press

Caution: It takes some time to handle the start of the program or the end at the time of power supply ON or OFF.

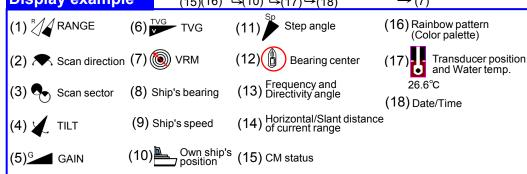
Change of Range setting Long press Push Push Push Push Zoom 10n Change the Confirm the numeric Return to Range2 20n numeric value of value of range. the mode 60n Range3 display. range. 120m Range² 200m Range 5 Range 6 280m 340m Range 7 The list of RANGE will be displayed on the screen.











Menu

























Push

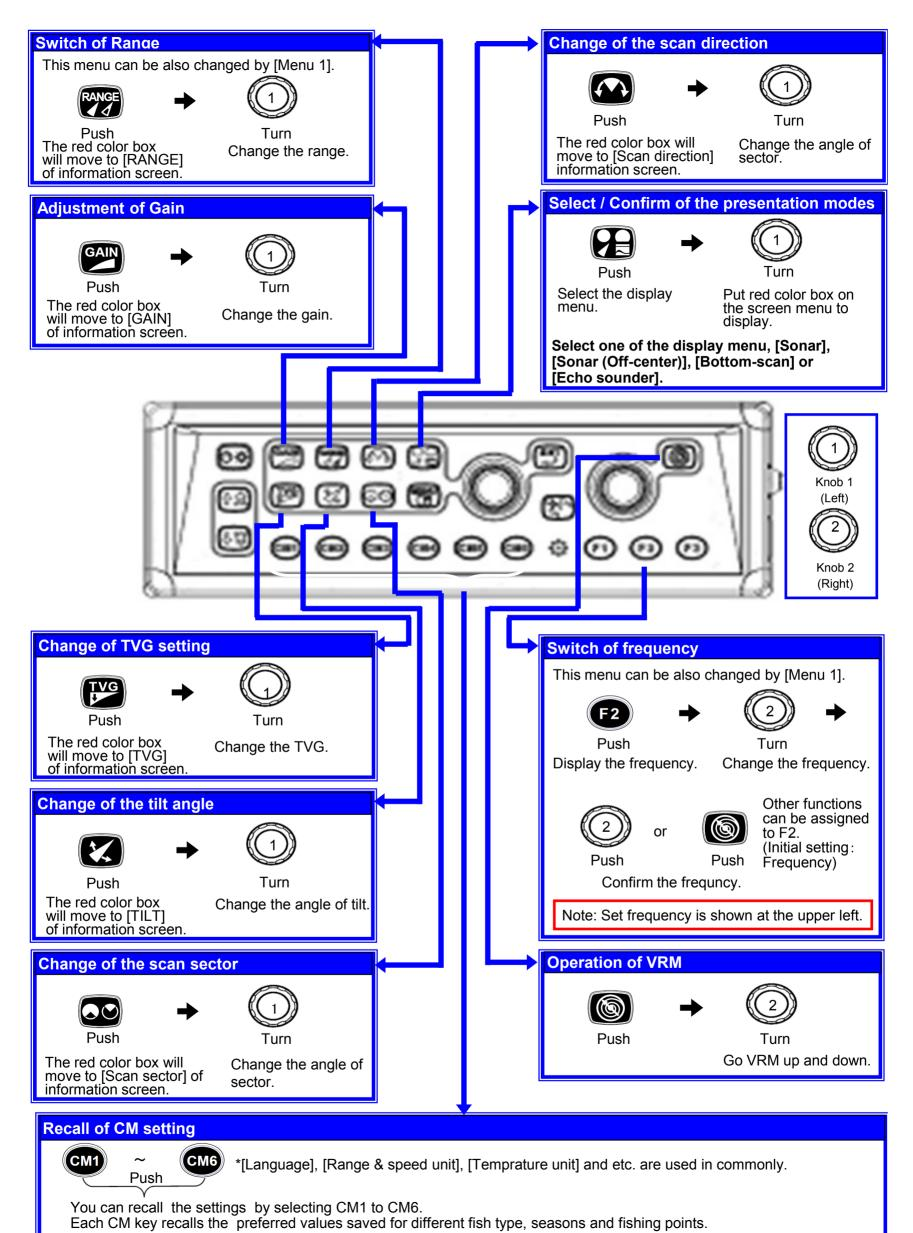
1

*Select the menu. Select the menu item. Confirm of the menu item.

Select the setting item.

Confirm of the setting item.

*The display will be switched over in the order of [Menu1], [Menu2], [Menu3] or menu not display.



2 7ZPNA4637